Real-Time BGP Data Access

Mikhail Strizhov

Colorado State University

Introduction

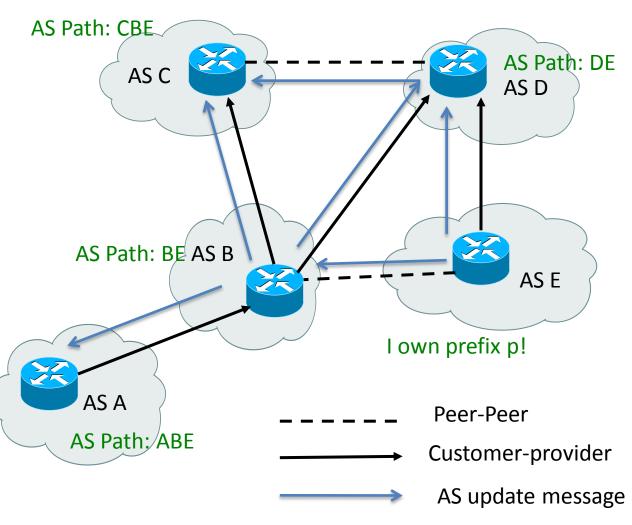
- Real-Time BGP data
 - What is it and Do you really need it?
 - What can you do with it?
 - Where and how can you get it?
- Running your own BGP collector
 - BGPmon: real-time, scalable, extensible monitoring system
 - Software architecture and design
 - BGPmon at Colorado State University

Background

Autonomous System (AS)

 Border Gateway Protocol (BGP)

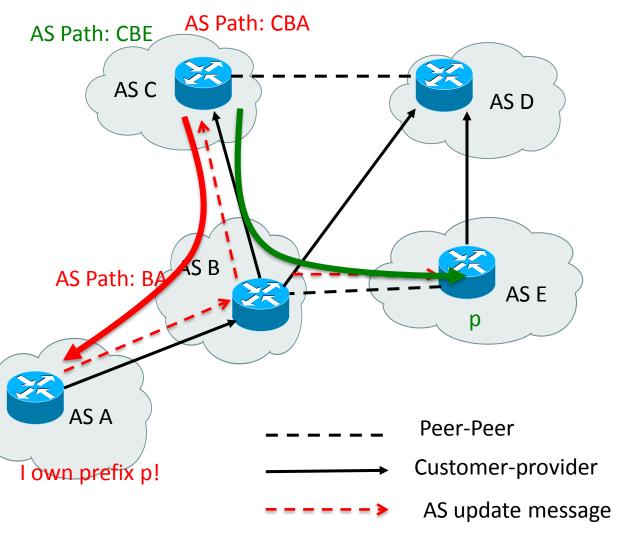
Profit-driven policy



Background (cont.)

- BGP lacks authentication
- Fabricated AS announcement
- Prefix hijacking

April 8, 2010: Chinese ISP hijacks the Internet: China Telecom originated 37,000 prefixes not belonging to them in 15 minutes, causing massive outage of services globally.



BGP Message Example

- "Bits off the wire" between two BGP speakers:
 - 4001010040020C020536D900D10D1C10866E0F400304C 02BD98D18BD5533
 - Not easy to analyze. RFC 4271 has all details.
- How we can represent BGP message in human readable format?
 - Extensible Markup Language (XML)
 - Extensible and easy to use data format.
 - It is widely used for the representation of arbitrary data structures.
 - It is common for XML to be used in interchanging data over the Internet (RFC 3023).

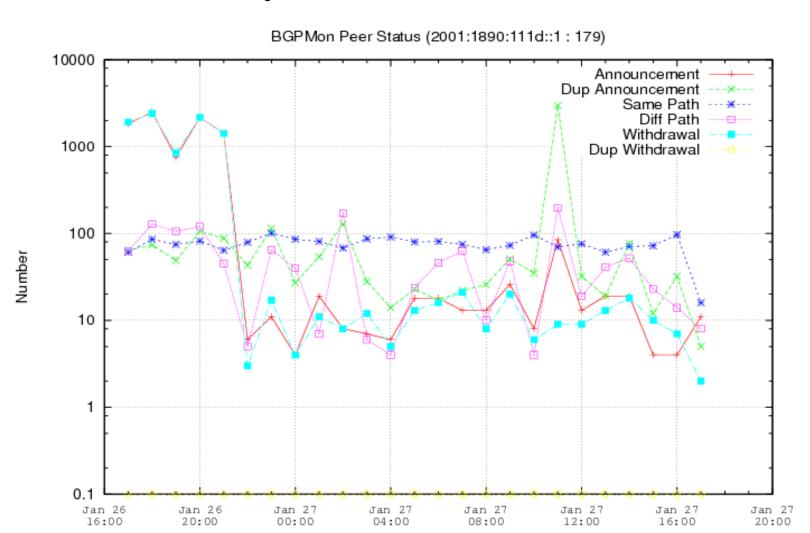
XML-Based Format for Representing **BGP Messages (XFB)**

```
<ASCII MSG>
    <LENGTH>53</LENGTH>
                                     BGP message total length
    <TYPE value="2">UPDATE</TYPE>
                                     Solution BGP message type, according to RFC 4271
    <UPDATE>
         <ATTRIBUTE>
             <LENGTH>12</LENGTH>
             <TYPE value="2">AS PATH</TYPE>
             <AS PATH>
                  <AS_SEG type="AS_SEQUENCE" length="5">
                      <AS>14041</AS><AS>209</AS> <AS>3356</AS>
                      <AS>4230</AS><AS>28175</AS>
                                                      BGP AS Path data
                  </AS SEG>
             </AS PATH>
         </ATTRIBUTE>
                                                 Not difficult, right?
         <ATTRIBUTE>
             <LENGTH>4</LENGTH>
             <TYPE value="3">NEXT HOP</TYPE>
             <NEXT HOP>192.43.217.141</NEXT HOP>
                                                       Next Hop data
         </ATTRIBUTE>
         <NLRI count="1">
             <PREFIX label="DPATH" afi="IPV4" afi value="1" safi="UNICAST"
                  safi value="1">189.85.51/24</PREFIX>
                                                      Announced Prefix
         </NLRI>
</UPDATE>
```

Receiving Data in Real-time

- Service is available now!
 - BGP update messages are accessible within a few seconds
 - Open telnet session or establish TCP connection to <u>livebgp.netsec.colostate.edu</u> port <u>50001</u>
 - Full BGP table snapshots are available every 2 hours
 - Open telnet session or establish TCP connection to <u>livebgp.netsec.colostate.edu</u> port <u>50002</u>

Example of XML Data



Date/Time

Real-Time BGP Data Access Mikhail Strizhov

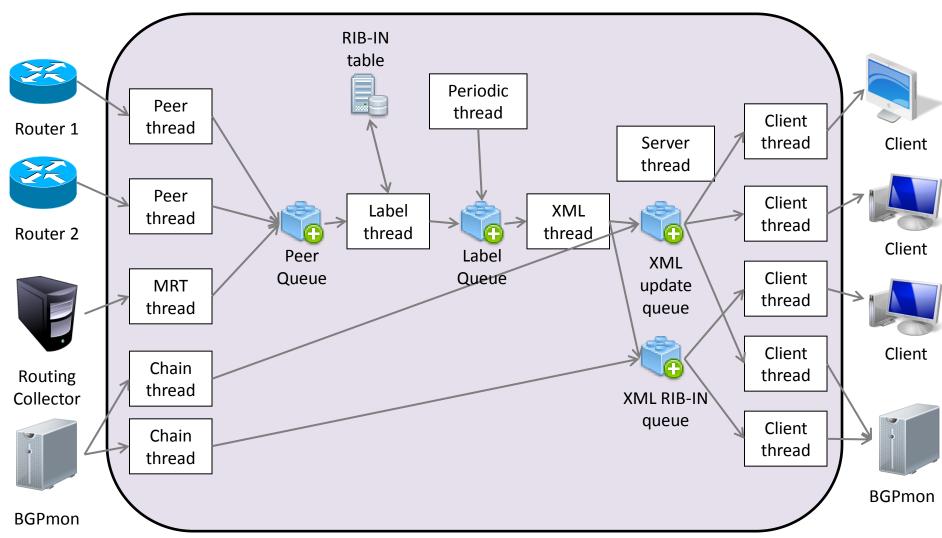
Running Your Own Collector

- In order to monitor your own BGP router and network prefixes, you should:
 - Download and install BGP Monitoring System (BGPmon)
 - Run usual ./configure && make && make install
 - Create BGP peering session between router and BGPmon instance.
 - That's all! Real-time data is available at port 50001 and 50002 of your BGPmon.
- Project Website

http://bgpmon.netsec.colostate.edu

Merging Your Collector with **Existing Collectors** More than 100 peers Your router Your BGPmon Client A Oregon RouteViews ∞ Collectors peers around the world **ERGP** Rogers **BGPmon** at Colorado State University Client B Tiscali

BGPmon Architecture



BGPmon features

- Open Source multi-threaded software
- Support IPv4 and IPv6
- Support 2-byte and 4-byte AS numbers
- Load balancing (Fast writers/Slow readers)
 - Queuing and Pacing Algorithms
- Backward-compatible with existing Routing
 Collectors via MRT format (draft-ietf-grow-mrt-13)
 - Quagga to BGPmon patch available from RouteViews

Conclusions

- BGPmon Provides Real-Time BGPdata in a scalable way.
 - Essential Data Necessary for BGP Analysis
 - Enables Wide Range of New Services
- BGPmon represents an important change in how BGP monitoring is accomplished in the Internet
- BGPmon makes it much simpler for researchers and operators to obtain BGP data.

Service is available now – http://bgpmon.netsec.colostate.edu

Questions?

Mikhail Strizhov strizhov@netsec.colostate.edu