End-to-end Routing Behavior in the Internet:

A Re-Appraisal from Access Networks

Introduction

- Large scale behavior of end-to-end routing
 - Collect traceroutes and other network performance metrics
 - BISmark routers all over the world
 - A unique view from home networks users' POV
- Impact of current ISP policies on end-users

About the data

- MLAB servers and devices
- Approximately every 70 mins for each device
- 'UP' followed by 'DW' in 10 mins
- More than one year of traceroute data available
- 230+ devices, 59 servers

Questions we strive to answer:

- One or many
- Preferred path
- Periods of activity
- 'Intra-ISP' or 'inter-ISP'
- Effect on end user
 - Hops to destination, RTT
 - Associated changes in packet loss, bitrate, jitter ...
 - New path on 'busy' and/or 'expensive' route

Evaluation criteria

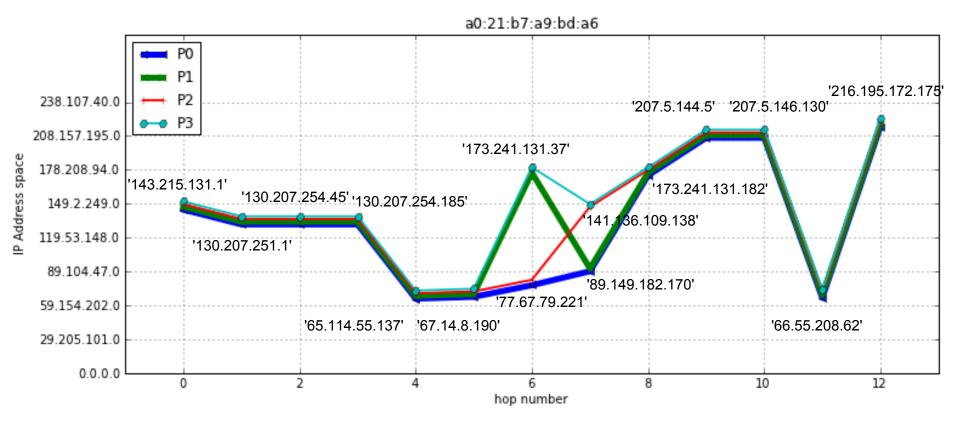
Paxson's areas of interest:

- Prevalence
- Persistence
- Symmetry
- Pathologies

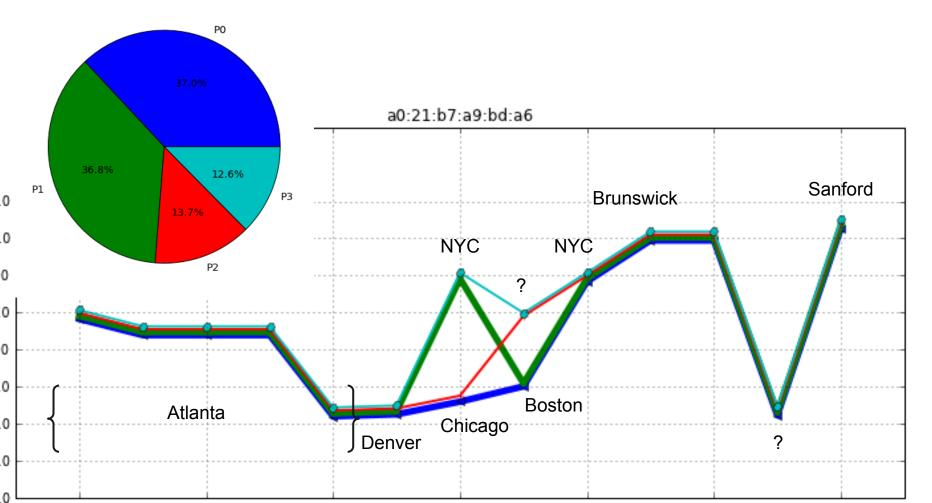
Routing weirdness

• Dealing with traceroutes:

- Private addresses
- Repetitions
- Loops
- Missing hops
- Errors? Loops? Pathologies? Unknown
- Counting distinct paths



a0:21:b7:a9:bd:a6



A quick comparison

Prevalence

- At IP granularity, half of the sourcedestination pairs had 2 or more prevalent paths
- At AS granularity, single path dominates (overall mean was 0.92**)

Persistence

- Fast variations (every next measurement)
- Constant for almost a week

Future Work

- Relationship between path fluctuations and other performance metrics
- Time-of-the-day patterns, evidence of traffic engineering
- Pathologies
- Changes near last mile v/s core Internet

Why am I here then?

- Share the data MLAB (coming)
- Get suggestions from the Internet measurement community
- Ideas on what to do next other tools as a lot more BISmark users are getting added
- FCC v/s ISPs what would you like to look at from access networks POV

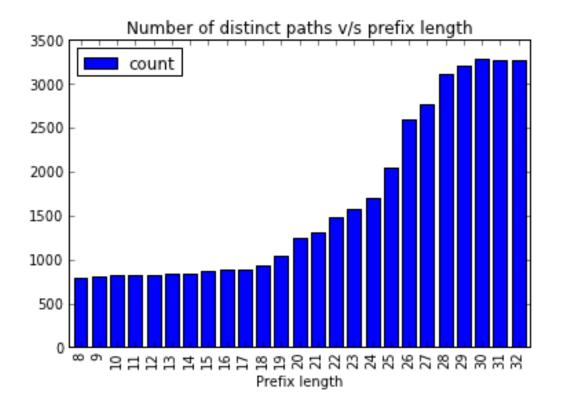
Thanks!



Current work

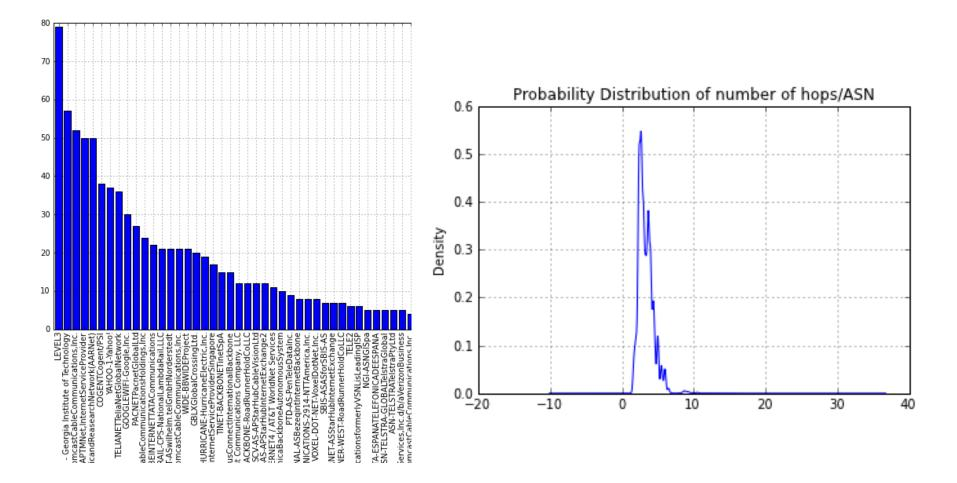
- A work in progress
- Glimpse at ~ 44,000 measurements over 10 days
- source-destination pairs in only UP direction: 171
- source-destination pairs in only DW direction: 131
- source-destination pairs with bidirectional data: 123

Number of distinct paths



Of 249 source-destination pairs, only 119 with a single prevalent path at prefix 16.

AS level



AS level

