Navigability of complex networks

Marián Boguñá, Dmitri Krioukov, and kc claffy

¹Departament de Física Fonamental, Universitat de Barcelona, Martí i Franquès 1, 08028 Barcelona, Spain ²Cooperative Association for Internet Data Analysis (CAIDA), University of California, San Diego (UCSD), 9500 Gilman Drive, La Jolla, CA 92093, USA

Routing information through networks is a universal phenomenon in both natural and manmade complex systems. When each node has full knowledge of the global network connectivity, finding efficient communication paths is merely a matter of distributed computation. However, in many real networks nodes communicate efficiently even without such global intelligence. Here we show that the peculiar structural characteristics of observable complex networks are exactly the characteristics needed to maximize their communication efficiency without global knowledge. We also describe a general mechanism that explains this connection between network structure and function. This mechanism relies on the presence of a metric space hidden behind an observable network. Our findings suggest that real networks in nature have underlying metric spaces that remain undiscovered. Their discovery would have enormous practical applications ranging from routing in the Internet and searching social networks, to studying information flows in neural, gene regulatory networks, or signaling pathways.

I. INTRODUCTION

Networks are ubiquitous in all domains of science and technology, and permeate many aspects of daily human life [1–4], especially upon the rise of the information technology society [5, 6]. Our growing dependence on them has inspired a burst of activity in the new field of network science, keeping researchers motivated to solve the difficult challenges that networks offer. Among these, the relation between network structure and function is perhaps the most important and fundamental. Transport is one of the most common functions of networked systems. Examples can be found in many domains: transport of energy in metabolic networks, of mass in food webs, of people in transportation systems, of information in cell signalling processes, or of bytes across the Internet.

In many of these examples, routing or signalling of information propagation paths through a complex network maze—plays a determinant role in the transport properties of the system. The observed efficiency of this routing process in real networks poses an intriguing question: how is this efficiency achieved? When each element of the system has a full view of the global network topology, finding efficient routes to target destinations is a well-understood computational process. However, in many networks observed in nature, including those in society and biology (signalling pathways, neural networks, etc.), nodes efficiently find intended communication targets even though they do not possess any global view of the system. For example, neural networks would not function so well if they could not route specific signals to appropriate organs or muscles in the body, although no neurone has a full view of global inter-neurone connectivity in the brain.

In this work, we identify a general mechanism that explains routing conductivity, or navigability of real networks based on the concept of similarity between nodes [7–10]. Specifically, intrinsic characteristics of nodes define a measure of similarity between them, which

we abstract as a hidden distance. Taken together, hidden distances define a hidden metric space for a given network. Our recent work shows that these spaces explain the observed structural peculiarities of several real networks, in particular social and technological ones [11]. Here we show that this underlying metric structure can be used to guide the routing process, leading to efficient communication without global information in arbitrarily large networks. Our analysis reveals that, remarkably, real networks satisfy the topological conditions that maximise their navigability within this framework. Therefore, hidden metric spaces offer explanations of two open problems in complex networks science: the communication efficiency networks so often exhibit, and their unique structural characteristics. Our results have enormous consequences for network science and engineering, opening the possibility, for example, to design efficient routing and searching strategies for the Internet and other technological or social networks.

II. NODE SIMILARITY AND HIDDEN METRIC SPACES

Our work is inspired by the seminal work of sociologist Stanley Milgram on the small world problem. The small world paradigm refers to the existence of short chains of acquaintances among individuals in societies [17]. At Milgram's time, direct proof of such a paradigm was impossible due to the lack of large databases of social contacts, so Milgram conceived an experiment to analyse the small world phenomenon in human social networks. Randomly chosen individuals in the United States were asked to route a letter to an unknown recipient using only friends or acquaintances that, according to their judgement, seemed most likely to know the intended recipient. The outcome of the experiment revealed that, without any global network knowledge, letters reached the target recipient using, on average, 5.2 intermediate people[22],

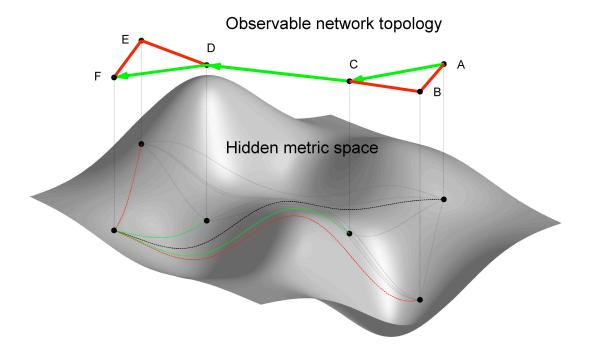


FIG. 1: How hidden metric spaces influence the structure and function of complex networks. The smaller the distance between two nodes in the hidden metric space, the more likely they are connected in the observable network topology. If node A is close to node B, and B is close to C in the hidden space, then A and C are necessarily close, too, because of the triangle inequality in the metric space. Therefore, triangle ABC exists in the network topology with high probability, which explains the strong clustering observed in real complex networks. The hidden space also guides the greedy routing process: if node A wants to reach node F (hidden distance AF is the black dashed line), it checks the hidden distances between F and its two neighbours B and C. Distance CF (green dashed line) is smaller than BF (red dashed line), therefore A forwards information to C. Node C then performs similar calculations and selects its neighbour D as the next hop on the path to F. Node D is directly connected to F. The result is path $A \to C \to D \to F$ shown by green edges in the observable topology.

demonstrating that social acquaintance networks were indeed small worlds.

The small world property can be easily induced by adding a small number of random connections to a "large world" network [12]. More striking is the fact that social networks are navigable without global information. Indeed, the only information that people used to make their routing decisions in Milgram's experiment was a set of descriptive attributes of the destined recipient, such as place of living and occupation. People then determined who among their contacts was "socially closest" to the target. The success of the experiment indicates that social distances among individuals –even though they may be difficult to define mathematically play a role in shaping the network architecture and that, at the same time, these distances can be used to navigate the network. However, it is not clear how this coupling between the structure and function of the network leads to efficiency of the search process, or what the minimum structural requirements are to facilitate such efficiency [18].

In this work, we show how network navigability depends on the structural parameters characterising the two most prominent and common properties of real complex networks: (1) scale-free (power-law) node degree dis-

tributions characterising the heterogeneity in the number of connections that different nodes have, and (2) clustering, a measure of the number of triangles in the network topology. We assume the existence of a hidden metric space, an underlying geometric frame that contains all nodes of the network, shapes its topology, and guides routing decisions, as illustrated in Fig. 1. Nodes are connected in the observable topology, but a full view of their global connectivity is not available at any node. Nodes are also positioned in the hidden metric space and identified by their co-ordinates in it. Distances between nodes in this space abstract their similarity [7–10]. These distances influence both the observable topology and routing function: (1) the smaller the distance between two nodes in the hidden space, i.e., the more similar the two nodes, the more likely they are connected in the observable topology; (2) nodes also use hidden distances to select, as the next hop, the neighbour closest to the destination in the hidden space. Kleinberg introduced the term greedy routing to describe this forwarding process [18].

We use the class of network models developed in recent work [11]. They generate networks with topologies similar to those of real networks—small-world, scale-free, and with strong clustering— and, simultaneously, with

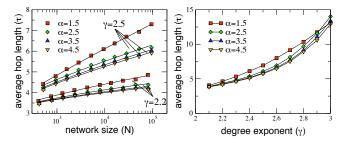


FIG. 2: Average length of greedy-routing paths. The left plot shows the average hop length of successful paths, τ , as a function of the network size N for different values of γ and α . Results for values of $\gamma > 2.5$ look similar but with longer paths and are omitted for clarity. In all cases, the path length grows polylogarithmically with the network size: the observed values of τ are fit well by $\tau(N) = A[\log N]^{\nu}$ (solid lines), where A and ν are some constants. The right plot shows τ as a function of γ and α for networks of fixed size $N \approx 10^5$. The effect of the two parameters on average path length is straightforward: paths are shorter for smaller exponents γ and stronger clustering (larger α 's).

hidden metric spaces lying underneath. The simplest model in this class (the details are in Appendix A) uses a one-dimensional circle as the underlying metric space, in which nodes are uniformly distributed. The model first assigns to each node its expected degree k, drawn from a power-law degree distribution $P(k) \sim k^{-\gamma}$, with $\gamma > 2$, and then connects each pair of nodes with connection probability r(d; k, k') that depends both on the distance d between the two nodes in the circle and their assigned degrees k and k',

$$r(d; k, k') \equiv r(d/d_c) = (1 + d/d_c)^{-\alpha},$$
 (1)

where $\alpha > 1$ and $d_c \sim kk'$, which means that the probability of link connection between two nodes in the network decreases with the hidden distance between them $(as \sim d^{-\alpha})$ and increases with their degrees $(as \sim (kk')^{\alpha})$.

These two properties have a clear interpretation. The connection cost increases with hidden distance, thus discouraging long-range links. However, in making connections, rich (well-connected, high-degree) nodes care less about distances (connection costs) than poor nodes. Further, the characteristic distance scale d_c provides a coupling between node degrees and hidden distances, and ensures the following three topological characteristics that we commonly see in real networks. First, pairs of richly connected, high-degree nodes -hubs- are connected with high probability regardless of the hidden distance between them because their characteristic distance d_c is so large that any actual distance d between them will be short in comparison: regardless of d, connection probability r in Eq. (1) is close to 1 if d_c is large. Second, pairs of low-degree nodes will not be connected unless the hidden distance d between them is short enough to compare with the small value of their characteristic distance d_c . Third, following similar arguments, pairs composed of

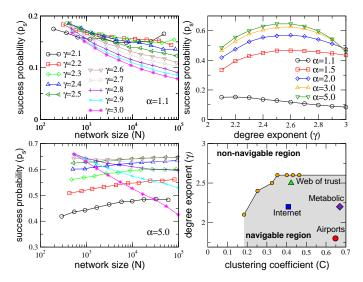


FIG. 3: Success probability of greedy routing. The two plots on the left show the success probability p_s as a function of network size N for different values of γ with weak (top) and strong (bottom) clustering. The top-right plot shows p_s as a function of γ and α for networks of fixed size N \approx 10^5 . In the bottom-right plot, parameter α is mapped to the clustering coefficient C [12] by computing C for each network with given γ and α . For each value of C, there is a critical value of $\gamma = \gamma_c(C)$ such that the success ratio in networks with this C and $\gamma > \gamma_c(C)$ decreases with the network size N $(p_s(N) \xrightarrow[N \to \infty]{} 0)$, while $p_s(N)$ reaches a constant value for large N in networks with $\gamma < \gamma_c(C)$. The solid line in the plot shows these critical values $\gamma_c(C)$. It separates the low- γ , high-C navigable region, in which greedy routing sustains in the large-graph limit, from the high- γ , low-C non-navigable region, where the efficiency of greedy routing degrades for large networks. The same plot labels the measured values of γ and C for several real complex networks. *Internet* is the global topology of the Internet at the level of Autonomous Systems as seen by the Border Gateway Protocol (BGP) [13]; Web of trust is the Pretty Good Privacy (PGP) social network of mutual trust relationships [14]; Metabolic is the network of metabolic reactions of E. coli [15]; and Airports is the network of the public air transportation system [16].

hubs and low-degree nodes are connected only if they are located at moderate hidden distances.

The parameter α in Eq. (1) determines the importance of hidden distances for node connections. The larger α , the more preferred are connections between nodes close in the hidden space. Consequently, the triangle inequality in the metric space leads to stronger clustering in the network, cf. Fig. 1. Clustering has a clear interpretation in our approach as a reflection of the network's metric strength: the more powerful is the influence of the network's underlying metric space on the observable topology, the more strongly it is clustered.

III. NAVIGABILITY OF MODELLED NETWORKS

We use the model to generate scale-free networks with different values of power-law degree distribution exponent γ and clustering strength α , covering the observed values in a vast majority of documented complex networks [1–3]. We then simulate greedy routing for a large sample of paths on all generated networks, and compare the following two navigability parameters: 1) the average hop length τ from source to destination of successful greedy-routing paths, and 2) the success ratio p_s , defined as the percentage of successful paths. Unsuccessful paths are paths that get stuck at nodes without neighbours closer to the destination in the hidden space than themselves. These nodes usually have small degrees. See Appendix B for simulation details.

Fig. 2 shows the impact of the network's degree distribution and clustering on the average length τ of greedy routing paths. We observe a straightforward dependency: paths are shorter for smaller exponents γ and stronger clustering (larger α 's). The dependency of the success ratio (the fraction of successful paths) p_s on the two topology parameters γ and α is more intertwined. Fig. 3 shows that the effect of one parameter, γ , on the success ratio depends on the other parameter, the level of clustering. If clustering is weak (low α), the percentage of successful paths decays with network size N regardless of the value of γ (Fig. 3 top-left). However, with strong clustering (large α), the percentage of successful paths increases with N and attains a maximum for large networks if $\gamma \lesssim 2.6$, whereas it degrades for large networks if $\gamma > 2.6$ (Fig. 3 bottom-left). Fig. 3 top-right shows this effect for networks of the same size $(N=10^5)$ with different γ and α . The value of $\gamma = 2.6 \pm 0.1$ maximises the number of successful paths once clustering is above a threshold, $\alpha > 1.5$. These observations mean that for a fixed clustering strength, there is a critical value of the exponent γ (Fig. 3 bottom-right) below which networks remain navigable as their size increases, but above which their navigability deteriorates with their size.

In summary, strong clustering improves both navigability metrics. We also find a delicate trade-off between values of γ close to 2 minimising path lengths, and higher values – not exceeding $\gamma \approx 2.6$ – maximising the percentage of successful paths. We explain these findings in the next section, but we note here that qualitatively, this navigable parameter region contains a majority of complex networks observed in reality [1–3], as confirmed in Fig. 3 (bottom-right), where we juxtapose few paradigmatic examples of communication, social, biological, and transportation networks vs. the identified navigable region of clustering and degree distribution exponent.

IV. AIR TRAVEL BY GREEDY ROUTING AS AN EXPLANATION

We illustrate the greedy routing function, and the structure of networks conductive to such routing, with an example of passenger air travel. Suppose we want to travel from Toksook Bay, Alaska, to Ibiza, Spain, by the public air transportation network. Nodes in this network are airports, and two airports are connected if there is at least one flight between them. We travel according to the greedy routing strategy using geography as the underlying metric space. At each airport we choose the next-hop airport geographically closest to the destination. Under these settings, our journey goes first to Bethel, then to Anchorage, to Detroit, over the Atlantic to Paris, then to Valencia and finally to Ibiza, see Fig. 4. The sequence and sizes of airport hops reveal the structure of our greedy-routing path. The path proceeds from a small airport to a local hub at a small distance, from there to a larger hub at a larger distance, and so on until we reach Paris. At that point, when the distance to the destination becomes sufficiently small, greedy routing leads us closer to our final destination by choosing not another hub, but a less connected neighbouring airport.

We observe that the navigation process has two, somewhat symmetric phases. The first phase is a coarse-grained search, travelling longer and longer distances per hop toward hubs, thus "zooming out" from the starting point. The second phase corresponds to a fine-grained search, "zooming in" onto the destination. The turning point between the two phases appears naturally: once we are in a hub near the destination, the probability that it is connected to a bigger hub closer to the destination sharply decreases, but at this point we do not need hubs anyway, and greedy routing directs us to smaller airports at shorter distances next to the destination.

This zoom out/zoom in mechanism works efficiently only if the coupling between the airport network topology and the underlying geography satisfies the following two conditions: the sufficient hubs condition and the sufficient clustering condition. The first condition ensures that a network has enough hub airports (high-degree nodes) to provide an increasing sequence during the zoom out phase. This condition is fulfilled by the real airport network and by other scale-free networks with small values of degree distribution exponent γ , because the smaller the γ , the larger the proportion of hubs in the network.

However, the presence of many hubs does not ensure that greedy routing will use them. Unlike humans, who can use their knowledge of airport size to selectively travel via hub airports, greedy routing uses only one constraint at each hop: minimise distance to the destination. Therefore, the network topology must satisfy the second condition, which ensures that Bethel is larger than Toksook Bay, Anchorage larger than Bethel, and so on. More generally, this condition is that the next greedy hop from a remote low-degree node likely has a higher degree, so

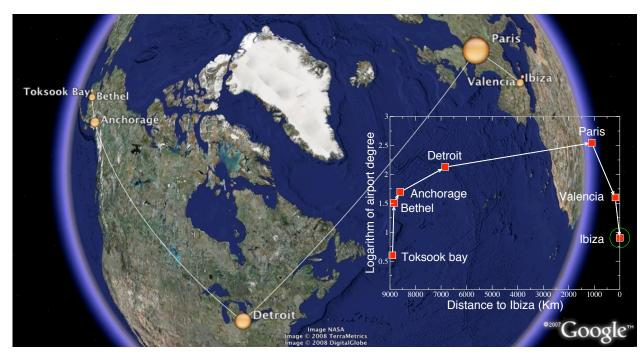


FIG. 4: **Greedy-routing path from Toksook Bay to Ibiza.** At each intermediate airport, the next hop is the airport closest to Ibiza geographically. Sizes of symbols representing the airports are proportional to the logarithm of their degrees. The inset shows the changing distance to Ibiza (in the x axis) and the degree of the visited airports (y axis, in logarithmic scale).

that greedy paths typically head first toward the highly connected network core. But the network metric strength is exactly the required property: preference for connections between nodes nearby in the hidden space means that low-degree nodes are less likely to have connectivity to distant low-degree nodes; only high-degree nodes can have long-range connection that greedy routing will effectively select. The stronger this coupling between the metric space and topology (the higher α in Eq. (1)), the stronger the clustering in the network.

To illustrate, imagine an airport network without sufficient clustering, one where the airport closest to our destination (Ibiza) among all airports connected to our current node (Toksook Bay, Alaska) is not Bethel, which is bigger than Toksook Bay, but Nightmute, Alaska, a nearby airport of comparable size to Toksook Bay. As greedy routing first leads us to Nightmute, then to another small nearby airport, and then to another, we can no longer get to Ibiza in few hops. Worse, travelling via these numerous small airports, we could reach one with no connecting flights heading closer to Ibiza. Our greedy routing would be stuck at this airport with an unsuccessful path.

These factors explain why the most navigable topologies correspond to scale-free networks with small exponents of the degree distribution, i.e., a large number of hubs, and with strong clustering, i.e., strong coupling between the hidden geometry and the observed topology.

V. THE STRUCTURE OF GREEDY-ROUTING PATHS

We observe the discussed zoom-out/zoom-in mechanism in analytical calculations and numerical simulations. Specifically, we calculate in Appendix C the probability that the next hop from a node of degree k located at hidden distance d from the destination has a larger degree k' > k, in which case the path moves toward the high-degree network core, see Fig. 5. In the most navigable case, with small degree-distribution exponent and strong clustering, the probability of increasing the node degree along the path is high at low-degree nodes, and sharply decreases to zero after reaching a node of a critical degree value, which increases with distance d. This observation implies that greedy-routing paths first propagate up to higher-degree nodes in the network core and then exit the core toward low-degree destinations in the periphery. In contrast, with low clustering, paths are less likely to find higher-degree nodes regardless of the distance to the destination. This path structure violates the zoom-out/zoom-in pattern required for efficient navigation.

Fig. 6 shows the structure of greedy-routing paths in simulations, further confirming our analysis. We again see that for small degree-distribution exponents and strong clustering (upper left and middle left), the routing process quickly finds a way to the high-degree core, makes a few hops there, and then descends to a low-degree destination. In the other, non-navigable cases, the

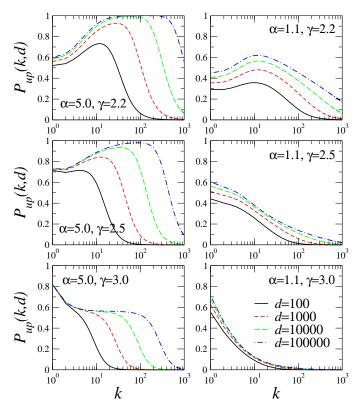


FIG. 5: Probability that greedy routing travels to higher-degree nodes. More precisely, the probability $P_{up}(k,d)$ that the greedy-routing next hop after a node of degree k located at distance d from a destination has higher degree $k' \geq k$ and is closer to the destination. The distance legend in the right-bottom plot applies to all the plots. The results are for the large-graph limit $N \to \infty$.

process can almost never get to the core of high-degree nodes. Instead, it wanders in the low-degree periphery increasing the probability of getting lost at low-degree nodes.

VI. CONCLUSION

In this paper, we have shown that the existence of hidden metric spaces, coupled with heterogeneous degree distributions and strong clustering, explains the surprising navigability of real networks. Discovery of the explicit structure of such hidden metric spaces underlying actual networks may have profound practical implications. In social or some communication networks (e.g., the Web, overlay, or online social networks) hidden spaces would yield efficient strategies for searching specific individuals or content. The metric spaces hidden under some biological networks (such as neural, gene regulatory networks, or signalling pathways) can become a powerful tool in studying the structure of information or signal flows in these networks. Even more promising and immediately applicable is the potential use of hidden metric spaces in the global Internet. Its routing architecture bears

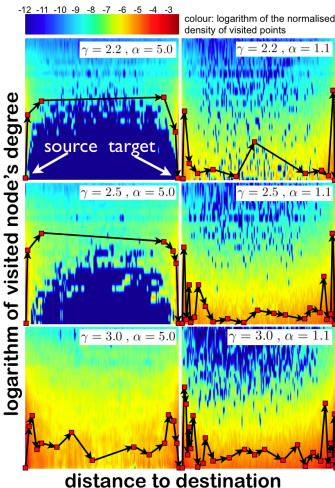


FIG. 6: The structure of greedy-routing paths. We visualise the results of our simulation of greedy routing in modelled networks with different values of γ and α observed in real complex networks. The hidden distance between the starting point and the destination is always approximately 10⁴, and the network size N and number of attempted paths is always 10^5 for each (γ, α) combination, but the number of successful paths and path hop-lengths vary, cf. Figs. 2,3. All paths start and end at low-degree nodes located, respectively, in the leftand right-bottom corners of the diagrams (see top left plot). For each (γ, α) we depict a single typical path in black and use colour to indicate how often paths included a node of degree k located at distance d from the destination (blue/red indicates exponentially less/more visits to those nodes). The simulations confirm that only when γ is small and α is large does the average path structure follow the zoom-out/zoomin pattern that characterises successful greedy routing in real networks, e.g., the airport network in our example.

long-standing scalability problems related to the need for routers to maintain a coherent view of the increasingly dynamic and ever-growing global Internet topology [19]. Greedy routing over the Internet's hidden metric space would remove this scalability bottleneck, as it does not require any global topological awareness. In general, we believe that the present and future work on hidden metric spaces and network navigability will deepen our understanding of the fundamental laws describing relationships between structure and function of complex networks.

Acknowledgments

We thank M. Ángeles Serrano for useful comments and discussions. This work was supported in part by DGES grants No. FIS2004-05923-CO2-02 and FIS2007-66485-C02-02, Generalitat de Catalunya grant No. SGR00889, the Ramón y Cajal program of the Spanish Ministry of Science, and by NSF CNS-0434996 and CNS-0722070, by DHS N66001-08-C-2029, and by Cisco Systems.

APPENDIX A: A MODEL WITH THE CIRCLE AS A HIDDEN METRIC SPACE

In our model we place all nodes on a circle by assigning them a random variable θ , i.e., their polar angle, distributed uniformly in $[0,2\pi)$. The circle radius R grows linearly with the total number of nodes N, $2\pi R = N$, in order to keep the average density of nodes on the circle fixed to 1. We next assign to each node its expected degree κ drawn from some distribution $\rho(\kappa)$. The connection probability between two nodes with hidden coordinates (θ, κ) and (θ', κ') takes the form

$$r(\theta, \kappa; \theta', \kappa') = \left(1 + \frac{d(\theta, \theta')}{\mu \kappa \kappa'}\right)^{-\alpha}, \quad \mu = \frac{(\alpha - 1)}{2\langle k \rangle}, \text{ (A1)}$$

where $d(\theta, \theta')$ is the geodesic distance between the two node on the circle, while $\langle k \rangle$ is the average degree. One can show that the average degree of nodes with hidden variable κ , $\bar{k}(\kappa)$, is proportional to κ .[20] This proportionality guarantees that the shape of the node degree distribution P(k) in generated networks is approximately the same as the shape of $\rho(\kappa)$. The choice of $\rho(\kappa) = (\gamma - 1)\kappa_0^{\gamma - 1}\kappa^{-\gamma}$, $\kappa > \kappa_0 \equiv (\gamma - 2)\langle k \rangle/(\gamma - 1)$, $\gamma > 2$, generates random networks with a power-law degree distribution of the form $P(k) \sim k^{-\gamma}$.

APPENDIX B: NUMERICAL SIMULATIONS

Our model has three independent parameters: exponent γ of power-law degree distributions, clustering strength α , and average degree $\langle k \rangle$. We fix the latter to 6, which is roughly equal to the average degree of some real networks of interest [13, 14], and vary $\gamma \in [2.1,3]$ and $\alpha \in [1.1,5]$, covering their observed ranges in documented complex networks [1–3]. For each (γ,α) pair, we produce networks of different sizes $N \in [10^3, 10^5]$ generating, for each (γ,α,N) , a number of different network instances—from 40 for large N to 4000 for small N. In

each network instance G, we randomly select 10^6 source-destination pairs (a,b) and execute the greedy-routing process for them starting at a and selecting, at each hop h, the next hop as the h's neighbour in G closest to b in the circle. If for a given (a,b), this process visits the same node twice, then the corresponding path leads to a loop and is unsuccessful. We then average the measured values of path hop lengths τ and percentage of successful paths p_s across all pairs (a,b) and networks G for the same (γ, α, N) .

APPENDIX C: THE ONE-HOP PROPAGATOR OF GREEDY ROUTING

To derive the greedy-routing propagator in this appendix, we adopt a slightly more general formalism than in the main text. Specifically, we assume that nodes live in a generic metric space \mathcal{H} and, at the same time, have intrinsic attributes unrelated to \mathcal{H} . Contrary to normed spaces or Riemannian manifolds, generic metric spaces do not admit any coordinates, but we still use the coordinate-based notations here to simplify the exposition below, and denote by \mathbf{x} nodes' coordinates in \mathcal{H} and by ω all their other, non-geometric attributes. In other words, hidden variables **x** and ω in this general formalism represent some collections of nodes' geometric and non-geometric hidden attributes, not just a pair of scalar quantities. Therefore, integrations over \mathbf{x} and ω in what follows stand merely to denote an appropriate form of summation in each concrete case.

As in the main text, we assume that \mathbf{x} and ω are independent random variables so that the probability density to find a node with hidden variables (\mathbf{x}, ω) is

$$\rho(\mathbf{x}, \omega) = \delta(\mathbf{x})\rho(\omega)/N,\tag{C1}$$

where $\rho(\omega)$ is the probability density of the ω variables and $\delta(\mathbf{x})$ is the concentration of nodes in \mathcal{H} . The total number of nodes is

$$N = \int_{\mathcal{H}} \delta(\mathbf{x}) d\mathbf{x},\tag{C2}$$

and the connection probability between two nodes is an integrable decreasing function of the hidden distance between them,

$$r(\mathbf{x}, \omega; \mathbf{x}', \omega') = r[d(\mathbf{x}, \mathbf{x}')/d_c(\omega, \omega')],$$
 (C3)

where $d_c(\omega, \omega')$ a characteristic distance scale that depends on ω and ω' .

We define the one-step propagator of greedy routing as the probability $G(\mathbf{x}', \omega' | \mathbf{x}, \omega; \mathbf{x}_t)$ that the next hop after a node with hidden variables (\mathbf{x}, ω) is a node with hidden variables (\mathbf{x}', ω') , given that the final destination is located at \mathbf{x}_t .

To further simplify the notations below, we label the set of variables (\mathbf{x}, ω) as a generic hidden variable h and

undo this notation change at the end of the calculations according to the following rules:

$$\begin{array}{ccc}
(\mathbf{x},\omega) & \longrightarrow & h \\
\rho(\mathbf{x},\omega) & \longrightarrow & \rho(h) \\
d\mathbf{x}d\omega & \longrightarrow & dh \\
r(\mathbf{x},\omega;\mathbf{x}',\omega') & \longrightarrow & r(h,h').
\end{array} (C4)$$

We begin the propagator derivation assuming that a particular network instance has a configuration given by $\{h, h_t, h_1, \dots, h_{N-2}\} \equiv \{h, h_t; \{h_j\}\}$ with $j = 1, \dots, N-2$, where h and h_t denote the hidden variables of the current hop and the destination, respectively. In this particular network configuration, the probability that the current node's next hop is a particular node i with hidden variable h_i is the probability that the current node is connected to i but disconnected to all nodes that are closer to the destination than i,

$$Prob(i|h, h_t; \{h_j\}) = r(h, h_i) \prod_{j(\neq i)=1}^{N-2} [1 - r(h, h_j)]^{\Theta[d(h_i, h_t) - d(h_j, h_t)]},$$
(C5)

where $\Theta(\cdot)$ is the Heaviside step function. Taking the average over all possible configurations $\{h_1, \dots, h_{i-1}, h_{i+1}, \dots, h_{N-2}\}$ excluding node i, we obtain

$$Prob(i|h, h_t; h_i) = r(h, h_i) \left(1 - \frac{1}{N-3} \bar{k}(h|h_i, h_t) \right)^{N-3},$$
(C6)

where

$$\bar{k}(h|h_i, h_t) = (N-3) \int_{d(h_i, h_t) < d(h', h_t)} \rho(h') r(h, h') dh'$$
(C7)

is the average number of connections between the current node and nodes closer to the destination than node i, excluding i and t.

The probability that the next hop has hidden variable h', regardless of its label, i.e., index i, is

$$\operatorname{Prob}(h'|h, h_t) = \sum_{i=1}^{N-2} \rho(h') \operatorname{Prob}(i|h, h_t; h').$$
 (C8)

In the case of sparse networks, $\bar{k}(h|h',h_t)$ is a finite quan-

tity. Taking the limit of large N, the above expression simplifies to

$$Prob(h'|h, h_t) = N\rho(h')r(h, h')e^{-\bar{k}(h|h', h_t)}.$$
 (C9)

Yet, this equation is not a properly normalized probability density function for the variable h' since node h can have degree zero with some probability. If we consider only nodes with degrees greater than zero, then the normalization factor is given by $1 - e^{-\bar{k}(h)}$. Therefore, the properly normalized propagator is finally

$$G(h'|h, h_t) = \frac{N\rho(h')r(h, h')e^{-\bar{k}(h|h', h_t)}}{1 - e^{-\bar{k}(h)}}.$$
 (C10)

We now undo the notation change and express this propagator in terms of our mixed coordinates:

$$G(\mathbf{x}', \omega' | \mathbf{x}, \omega; \mathbf{x}_t) = \frac{\delta(\mathbf{x}') \rho(\omega')}{1 - e^{-\bar{k}(\mathbf{x}, \omega)}} r \left[\frac{d(\mathbf{x}, \mathbf{x}')}{d_c(\omega, \omega')} \right] e^{-\bar{k}(\mathbf{x}, \omega | \mathbf{x}', \mathbf{x}_t)},$$
(C11)

with

$$\bar{k}(\mathbf{x}, \omega | \mathbf{x}', \mathbf{x}_t) = \int_{d(\mathbf{x}', \mathbf{x}_t) > d(\mathbf{y}, \mathbf{x}_t)} d\mathbf{y} \int d\omega' \delta(\mathbf{y}) \rho(\omega') r \left[\frac{d(\mathbf{x}, \mathbf{y})}{d_c(\omega, \omega')} \right].$$
 (C12)

In the particular case of the \mathbb{S}^1 model, we can express this propagator in terms of relative hidden distances instead of absolute coordinates. Namely, $G(d', \omega'|d, \omega)$ is the probability that an ω -labeled node at hidden distance d from the destination has as the next hop an ω' -labeled node at hidden distance d' from the destination. After tedious calculations, the resulting expression reads:

$$G(d', \omega'|d, \omega) = \begin{cases} \frac{(\gamma - 1)}{\omega'^{\gamma}} \left[\frac{1}{(1 + \frac{d - d'}{\kappa \omega \omega'})^{\alpha}} + \frac{1}{(1 + \frac{d + d'}{\kappa \omega \omega'})^{\alpha}} \right] \exp\left\{ \frac{(1 - \gamma)\kappa\omega}{\alpha - 1} \left[\mathcal{B}(\frac{d - d'}{\kappa \omega}, \gamma - 2, 2 - \alpha) - \mathcal{B}(\frac{d + d'}{\kappa \omega}, \gamma - 2, 2 - \alpha) \right] \right\} & ; d' \leq d \\ \frac{(\gamma - 1)}{\omega'^{\gamma}} \left[\frac{1}{(1 + \frac{d' - d}{\kappa \omega \omega'})^{\alpha}} + \frac{1}{(1 + \frac{d + d'}{\kappa \omega \omega'})^{\alpha}} \right] \exp\left\{ \frac{(1 - \gamma)\kappa\omega}{\alpha - 1} \left[\frac{2}{\gamma - 2} - \mathcal{B}(\frac{d' - d}{\kappa \omega}, \gamma - 2, 2 - \alpha) - \mathcal{B}(\frac{d + d'}{\kappa \omega}, \gamma - 2, 2 - \alpha) \right] \right\} & ; d' \leq d \end{cases}$$

$$(C13)$$

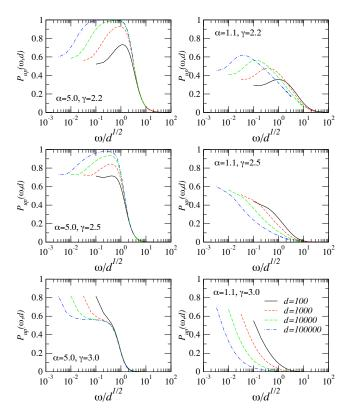


FIG. 7: Probability $P_{up}(\omega/d^{1/2}, d)$.

where we have defined function

$$\mathcal{B}(z,a,b) \equiv z^{-a} \int_0^z t^{a-1} (1+t)^{b-1} dt,$$
 (C14)

which is somewhat similar to the incomplete beta function $B(z,a,b) = \int_0^z t^{a-1} (1-t)^{b-1} dt$.

One of the informative quantities elucidating the structure of greedy-routing paths is the probability $P_{up}(\omega, d)$ that the next hop after an ω -labeled node at distance d from the destination has a higher value of ω . The greedy-routing propagator defines this probability as

$$P_{up}(\omega, d) = \int_{\omega' > \omega} d\omega' \int_{d' < d} dd' G(d', \omega' | d, \omega), \quad (C15)$$

and we show $P_{up}(\omega/d^{1/2},d)$ in Fig. 7. We see that the proper scaling of $\omega_c \sim d^{1/2}$, where ω_c is the critical value of ω above which $P_{up}(\omega,d)$ quickly drops to zero, is present only when clustering is strong. Furthermore, $P_{up}(\omega,d)$ is an increasing function of ω for small ω 's only when the degree distribution exponent γ is close to 2. A combination of these two effects guarantees that the layout of greedy routes properly adapts to increasing distances or graph sizes, thus making networks with strong clustering and γ 's greater than but close to 2 navigable.

E **73**, 026120 (2006).

R. Albert and A.-L. Barabási, Rev. Mod. Phys. 74, 47 (2002).

^[2] M. E. J. Newman, SIAM Rev 45, 167 (2003).

^[3] S. N. Dorogovtsev and J. F. F. Mendes, Evolution of networks: From biological nets to the Internet and WWW (Oxford University Press, Oxford, 2003).

^[4] S. Boccaletti, V. Latora, Y. Moreno, M. Chavez, and D.-U. Hwang, Phys. Rep. 424, 175 (2006).

^[5] M. Castells, The rise of the network society (Blackwell Publishing, Oxford, 1996).

^[6] R. Pastor-Satorras and A. Vespignani, Evolution and Structure of the Internet. A Statistical Physics Approach (Cambridge University Press, Cambridge, 2004).

^[7] D. J. Watts, P. S. Dodds, and M. E. J. Newman, Science 296, 1302 (2002).

^[8] M. Girvan and M. E. J. Newman, Proc Natl Acad Sci USA 99, 7821 (2002).

^[9] F. Menczer, Proc Natl Acad Sci USA 99, 14014 (2002).

^[10] E. A. Leicht, P. Holme, and M. E. J. Newman, Phys Rev

^[11] M. A. Serrano, D. Krioukov, and M. Boguñá, Phys. Rev. Lett. p. (in press) (2008).

^[12] D. J. Watts and S. H. Strogatz, Nature **393**, 440 (1998).

^[13] P. Mahadevan, D. Krioukov, M. Fomenkov, B. Huffaker, X. Dimitropoulos, kc claffy, and A. Vahdat, Comput Commun Rev 36, 17 (2006).

^[14] M. Boguñá, R. Pastor-Satorras, A. Díaz-Guilera, and A. Arenas, Phys Rev E 70, 056122 (2004).

^[15] H. Jeong, B. Tombor, R. Albert, Z. N. Oltvai, and A.-L. Barabási, Nature 407, 651 (2000).

^[16] A. Barrat, M. Barthélemy, R. Pastor-Satorras, and A. Vespignani, Proc. Natl. Acad. Sci. USA 101, 3747 (2004).

^[17] S. Milgram, Psychol Today 1, 61 (1967).

^[18] J. Kleinberg, Nature **406**, 845 (2000).

^[19] D. Meyer, L. Zhang, and K. Fall, eds., Report from the IAB Workshop on Routing and Addressing (The Internet Architecture Board, 2007).

- [20] M. Boguñá and R. Pastor-Satorras, Phys. Rev. E ${\bf 68},~036112~(2003).$
- [21] J. M. Guiot, Eur J of Soc Psychol 6, 503 (1976).
- [22] The percentage of successfully delivered messages in

the original experiments was around 30% [17], while their subsequent simple modifications improved it up to 90% [21].