

USC





Quantifying Cloud Misbehavior



Rajat Tandon

rajattan@usc.edu

PI: Dr. Jelena Mirkovic sunshine@isi.edu

Pithayuth Charnsethikul charnset@usc.edu

University of Southern California Information Sciences Institute

https://steel.isi.edu/Projects/Cloud_Misbehavior/

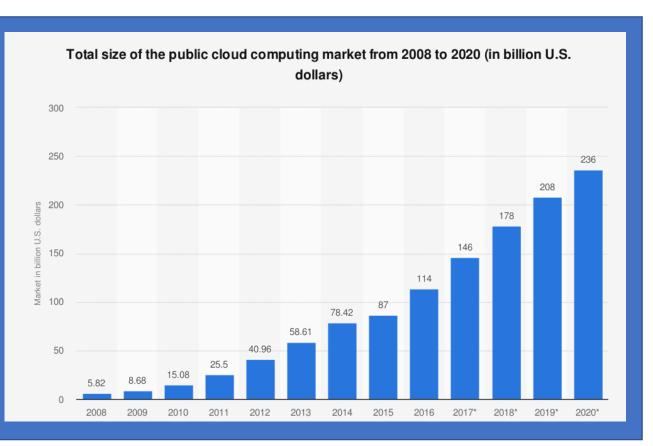
Published in 2020 IEEE International Conference on Cloud Networking



Funded by the Department of Homeland Security, USA - BAA HSHQDC-14-R-B0005, and the Government of UK - D15PC00184

Background

- Clouds have gained popularity over the years. They provide:
 - High storage capacities
 - High computing power
 - Reduced hardware costs
 - On-demand availability

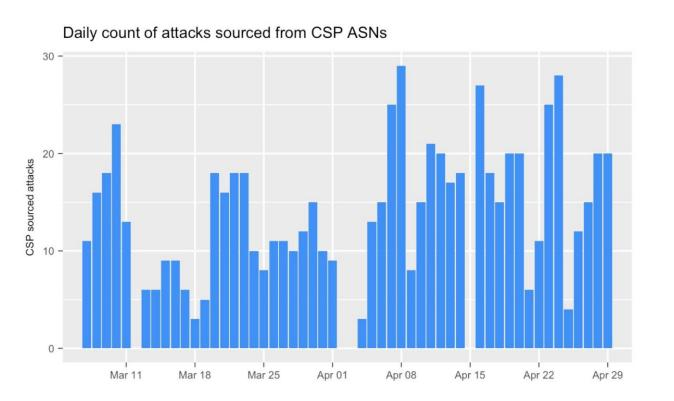


https://www.statista.com/statistics/510350/worldwide-public-cloud-computing/

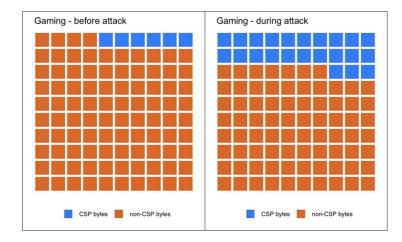
Background

- Cloud users often gain superuser access to cloud machines
- But superuser access without the support of experienced system administrators, can create fertile ground for accidental or intentional misuse
- Attackers can rent cloud machines or hijack them from cloud users
- They leverage them to generate unwanted traffic
- Bulletproof hosting permits malicious traffic generation

Motivation



https://blogs.akamai.com/2019/05/do-ddos-attacks-originate-fromcloud-service-providers.html



Home > Network Security



Cloud services provided by Amazon and other companies are being abused by profit-driven cybercriminals to host DDoS bots, Kaspersky Lab reported on Friday.

Earlier this month, researchers published an **analysis** of a sophisticated Linux Trojan (Backdoor.Linux.Mayday.f) capable of conducting DNS amplification DDoS attacks. After further investigation, Kaspersky identified two new variants of this threat, which the security firm detects as Backdoor.Linux.Mayday.g.

https://www.securityweek.com/cybercriminalsabuse-amazon-cloud-host-linux-ddos-trojans

Motivation

Cloud services from leading providers including AWS, Microsoft Azure and Alibaba used in 25% of all DDoS attacks in Europe from July 2017 to June 2018

https://www.link11.com/en/blog/threat-landscape/public-cloudservices-increasingly-exploited-to-supercharge-ddos-attacks-newlink11-research/

```
threat post
Cloud Security / Malware / Vulnerabilities / Waterfall Security Spotlight
```

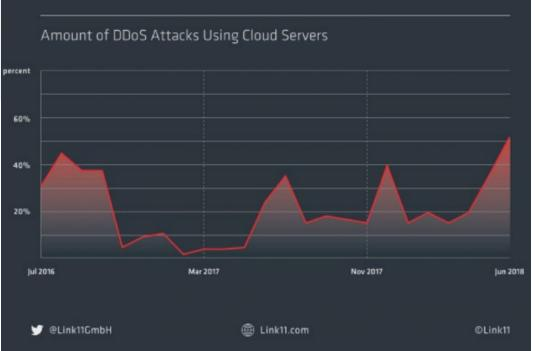
CokiBot Trojan Spotted Hitching a Ride Inside .PNG Files

Hackers Abuse Google Cloud Platform to Attack D-Link Routers

https://threatpost.com/hackers-abusegoogle-cloud-platform-to-attack-d-linkrouters/143492/ Home » Forensics » Azerbaijan » Azerbaijan and the fineproxy DIY DDOS service (Region40 / QualityNetwork)

AZERBAIJAN AND THE FINEPROXY DIY DDOS SERVICE (REGION40 / QUALITYNETWORK)

https://www.qurium.org/alerts/azerbaijan/azerbaijan-and-the-region40-ddos-service/



Goal

• Quantify cloud misbehavior

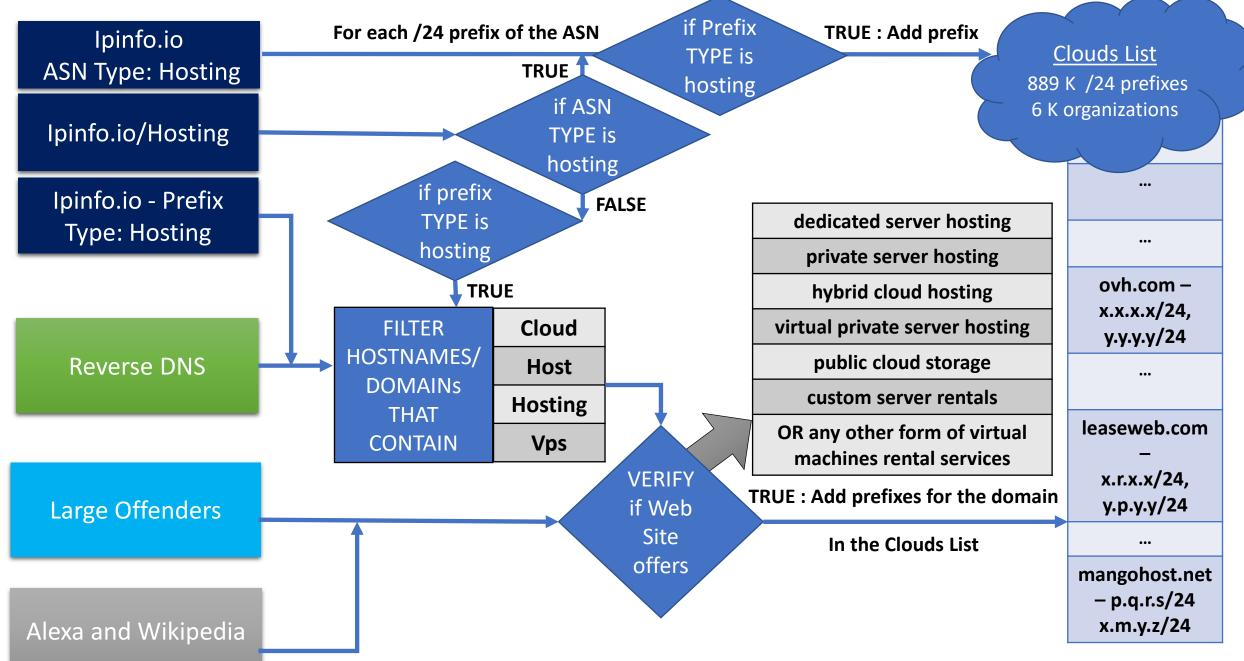
(we analyze 13 diverse datasets, containing different variants of unwanted traffic)

 Identify clouds, that most often and most aggressively generate unwanted traffic

Note: We define as a "cloud", an organization that offers servers for rent, and allows users to install custom software on these servers.

<u>Methodology</u>

- Identifying Clouds
 - Identify all /24 prefixes in the Internet that offer server hosting services
 - (Because RIRs require a minimum assignment of /24 prefix for any end user organization)
 - We focus on /24 prefixes and not entire organizations
 - (Because large organizations may dedicate only a portion of their address space to cloud services)



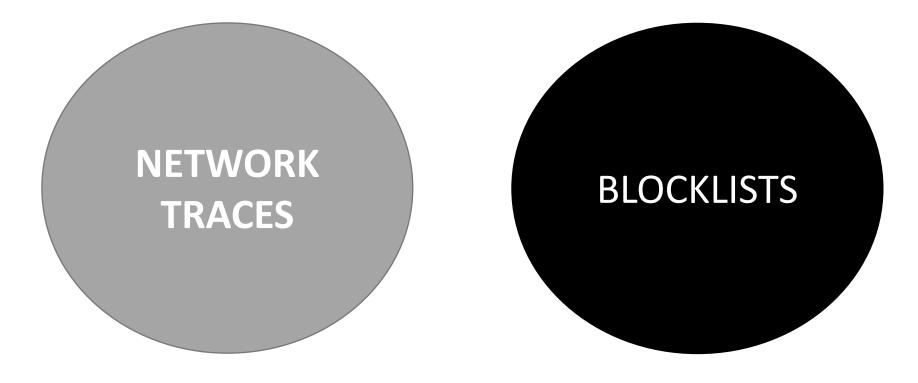
<u>Limitations</u>

- No ground truth that we could use to evaluate accuracy of our cloud identification.
- Manual verification may in some cases be inaccurate.
- We may miss some clouds, because our candidate identification process misses them.

Our list of cloud prefixes is available as open source, and we hope that other researchers can help improve its accuracy.

https://steel.isi.edu/Projects/Cloud_Misbehavior/

Datasets



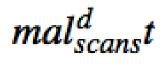
NETWORK TRACES

Dataset	Source	Format	Description	Start Date	End Date	Size
CAIDA	[33]	PCAP files	Real-Time Network Telescope Data	12-Mar-20	28-Apr-20	80 GBs hourly compressed files (a few billion packets)
Merit	[19]	PCAP files	Real-Time Network Telescope Data	11-Mar-20	19-Mar-20	2 GBs hourly compressed files (fewer than 0.1 billion packets)
RONX	Anon.	Netflow files	Live ISP data (all 5-minutes long Netflow records)	24-Feb-20	26-Apr-20	1.15 TB

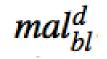
BLOCKLISTS

Dataset	Source	Format	Description	Start Date	End Date	Size
Scamalytics	[35]	IP addresses	Top 100 monthly IPs with the maximum fraud in online dating	1-Mar-20	30-Apr-20	204 IP addresses
udger.com	[15]	IP addresses	Source IP addresses associated with different attacks	4-May-20	5-May-20	3,030 IP addresses
Cybercrime Tracker	[10]	IP addresses	IPs that spread malwares	1-Jan-19	12-May-20	3,471 IP addresses
Google Safebrowsing	[14]	URLs	Malicious URLs List from maltiverse.com	8-May-20	16-May-20	7,886 URLs (that belong to non-bogon IPv4 address range)
COVID-19 Hostnames	[8]	Hostnames / URLs	Malicious hostnames/URLs that contain the word "COVID-19"/"corona" and are associated with generating different variants of unwanted traffic	1-Jan-20	16-May-20	9,874 malicious hostnames
COVID-19 Phishing	[7]	URLs	Phishing URLs related to COVID-19 content	13-Mar-20	16-May-20	239 phishing URLs
Openphish	[20]	ASNs and ASNs Domains	Top 10 ASNs associated with phishing	15-May-20	22-May-20	54 snippets of top 10 ASNs
BGP Ranking	[3]	ASNs	Maintains top 100 malicious ASNs	21-Aug-20	21-Aug-20	101 ASNs
BLAG (2018)	[47], <mark>[</mark> 38]	IP addresses	Publicly available blacklisted IPs list collected daily using 157 popular blocklists	1-Jan-18	31-Dec-18	0.5 billion IP addresses (14.5 million unique IPs)
BLAG (2019)	[47], <mark>[</mark> 38]	IP addresses	Publicly available blacklisted IPs list collected daily using 157 popular blocklists	1-Jan-19	31-Jan-20	5 billion IP addresses
F5 Labs: Attack Traffic	[18]	IP addresses / ASNs	Top 50 malicious ASNs and IPs ranked by number of attacks for more than 14 million attacks globally	1-Aug-19	31-Oct-19	50 ASNs and 50 IPs

Misbehavior Metrics



Number of scans a /24 prefix sends during the time t in the the network trace dataset d



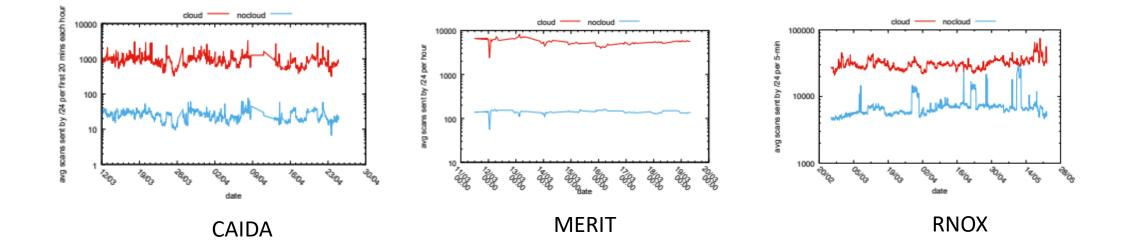
Number of times a /24 prefix appears in the the blocklist dataset d

$$malorg_{score}^{d} = \frac{prefs_{d} \cdot r_{d}}{prefs_{tot}}$$

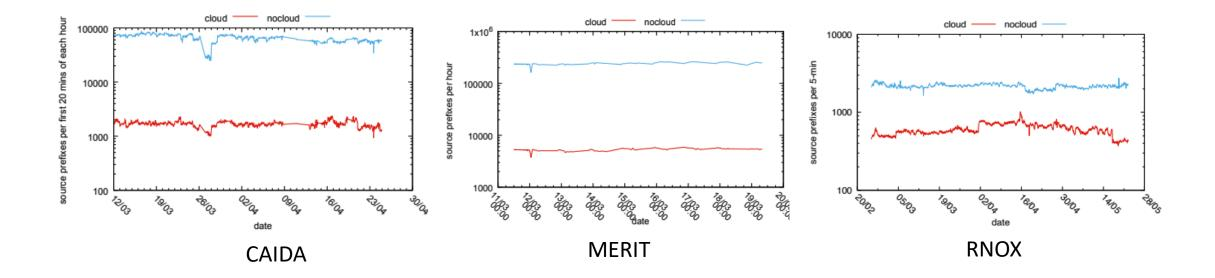
prefs_{tot} is the number of /24 cloud prefixes owned by a given organization

- ; $prefs_d$ is the number of /24 prefixes from an organization that appear in the dataset d
 - *r*_d is the fraction of contribution of this organization to the total scans or entries in the dataset d

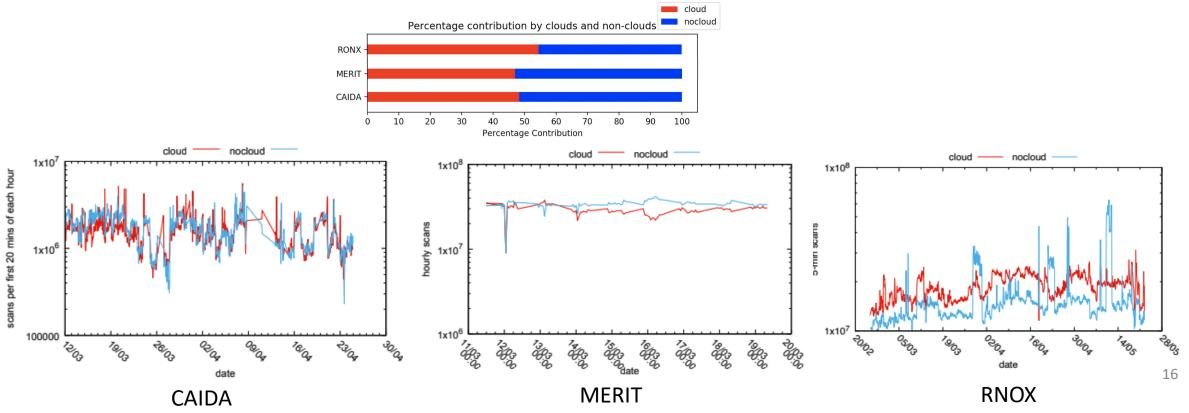
- Cloud prefixes are more aggressive than non-cloud prefixes across the network traces datasets.
- The average *mal_{scans}* for a cloud prefix is 20 100 times higher than the average *mal_{scans}* for a non-cloud prefix.



 The number of /24 prefixes is 30 – 60 times higher for non-clouds than for clouds.



- Cloud prefixes make only 2-3% of prefixes in the network trace datasets, while Non-Cloud prefixes make 97–98% of prefixes.
- Total *mal_{scans}* from clouds is similar to total *mal_{scans}* from non-clouds



- Digital pickpocketers rely on clouds for possible monetary gains.
- Port 8545 contributes to 1.7%, 1.3% and 3.7% of cloud scans in CAIDA, Merit and RONX datasets, respectively
- Conversely it only contributes to 0.3%, 0.4% and 1% of non-cloud scans respectively.
- Around 25 clouds and 200 non-clouds, generate 90% of the malicious traffic.

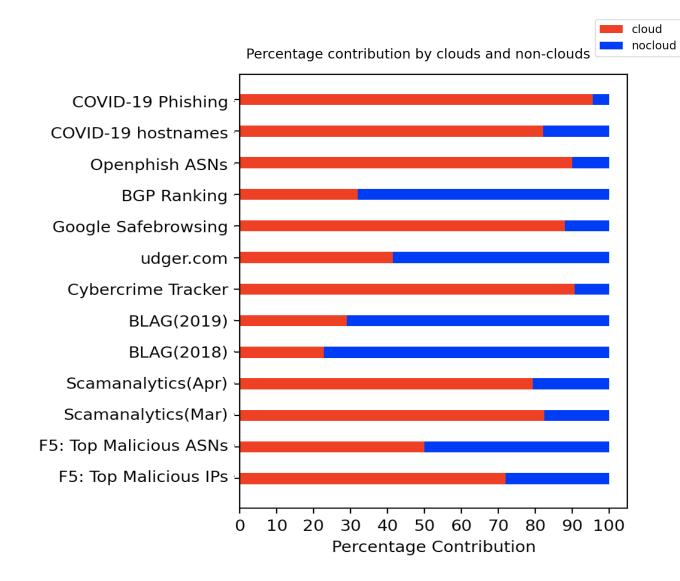
	<u>CLOUDS</u>			NO		<u>CLOUDS</u>			NON-CLOUDS						
Organizations	Average Ranking	# /24 Prefixes Seen	# /24 Prefixes Owned	Organizations	Average Ranking	# /24 Prefixes Seen	# /24 Prefixes Owned	Organization	malorg _{score}	# /24 Prefixes Seen	# /24 Prefixes Owned	Organization	malorg _{score}	# /24 Prefixes Seen	# /24 Prefixes Owned
selectel.ru	1.33	47.3	1077	ssnet.bg	1.00	1.0	1	perhost.net	5.19	1.7	2	ssnet.bg	9.18	1.0	1
ipvolume.net	2.00	9.7	476	megavantage.cn	3.33	1.0	16	inter-host.net	4.24	1.7	2	chinaunicom.cn	0.97	99841.7	285544
perhost.net	2.67	1.7	2	chinaunicom.cn	4.00	99841.7	285544	rm-injinering.ru	0.99	3.7	7	chinatelecom.com.cn	0.96	107922.3	417135
inter-host.net	3.33	1.7	2	chinatelecom.com.cn	5.33	107922.0	417135	novogara.com	0.92	1.7	7	dm-auto.eu	0.68	1.0	1
novogara.com	5.00	1.7	7	censys.io	6.33	2.0	2	digitalocean.com	0.57	1275.7	8702	vitox.eu	0.44	10.7	17
digitalocean.com	5.33	1275.7	8702	chinamobile.com	6.67	23311.7	149026	ipvolume.net	0.51	20.3	476	megavantage.cn	0.23	1.0	16
rm-injinering.ru	8.33	3.7	7	networkdedicated.com	7.33	1.7	440	selectel.ru	0.31	47.3	1077	chinamobile.com	0.23	23311.7	149026
ovh.net	8.67	1305.3	13744	dm-auto.eu	9.33	1.0	1	ovh.net	0.22	1305.3	13744	vnpt.vn	0.20	14901.7	28918
colocrossing.com	9.00	147.7	3086	vitox.eu	9.33	10.7	17	linode.com	0.16	395.7	1914	viettel.com.vn	0.18	9782.3	24012
reliablesite.net	9.67	17.3	244	wenzhouglasses.com	11.00	3.0	210	nforce.com	0.13	60.3	389	telkom.co.id	0.16	8897.3	16185

(a) Ordered by organization wise total mal_{scans}

(b) Ordered by organization wise *malorg_{score}*

rank_{avg} of top clouds and non-clouds

Findings : BLOCKLISTS



Findings : BLOCKLISTS

- Clouds contribute anywhere from 22% to 96%, in spite of being only 5.4% of the routable address space.
- On the average, the total mal_{bl} per cloud is 1.82 times higher than the total mal_{bl} per non-cloud.
- Clouds are almost twice as likely to engage in misbehavior that lands them on a blocklist than non-clouds
- Clouds play a vital role in spreading malware and supporting phishing URLs
- Clouds play vital role in web-application attacks.
- 61% of the global attacks from the F5 Labs Research dataset originated from clouds, i.e., 8.6 million out of the 14 million attacks.

Findings : BLOCKLISTS

<u>(</u>	NO	N-CLOUDS				NON-CLOUDS									
Organizations	Average Ranking	# /24 Prefixes Seen	# /24 Prefixes Owned	Organizations	Average Ranking	# /24 Prefixes Seen	# /24 Prefixes Owned	Organization	malorg _{score}	# /24 Prefixes Seen	# /24 Prefixes Owned	Organization	malorg _{scor}	# /24 Prefixes Seen	# /24 Prefixes Owned
ovh.net	5.0	1809.2	13744.0	chinatelecom.com.cn	5.0	10257.7	417135	digitalocean.com	0.27	1564.8	8702	airtel.com	0.22	13416.5	35105
digitalocean.com	5.3	1408.3	8702.0	vnpt.vn	6.0	3333.4	28918	lanset.com	0.22	34.1	92	ptcl.net.pk	0.23	4953.8	14509
amazon.com	7.7	53.5	190643.0	rostelecom.ru	6.3	4036.5	42457	ovh.net	0.20	1809.2	13744	rostelecom.ru	0.21	13242.2	42457
godaddy.com	8.0	364.9	3834.0	airtel.com	6.8	2683.3	35105	namecheap.com	0.19	33.9	101	vnpt.vn	0.21	6943.8	28918
cloudflare.com	8.3	5.7	6098.0	ptcl.net.pk	8.0	1541.4	14509	unifiedlayer.com	0.18	580.5	6101	chinatelecom.com.cn	0.21	33649.3	417135
hetzner.de	11.3	777.0	7454.0	chinaunicom.cn	8.0	6548.5	285544	hostmaze.com	0.14	3.1	7	ertelecom.ru	0.19	2629.5	9858
unifiedlayer.com	12.7	396.4	6101.0	ertelecom.ru	8.7	818.3	9858	godaddy.com	0.13	538.6	3834	viettel.com.vn	0.16	7191.4	24012
quadranet.com	13.3	219.2	1950.0	viettel.com.vn	12.5	2517.2	24012	colocrossing.com	0.10	147.7	3086	tot.co.th	0.15	2653.6	5127
google.com	18.7	82.1	52084.0	chinamobile.com	13.7	1725.6	149026	quadranet.com	0.10	278.3	1950	fregat.net	0.12	407.5	450
namecheap.com	19.0	17.2	101.0	fpt.com.vn	17.6	687.5	5462	datashack.net	0.10	60.3	214	ufanet.ru	0.11	628.5	966

(a) Ordered by organization wise total mal_{bl}

(b) Ordered by organization wise malorg_{score}

rank_{avg} of top clouds and non-clouds

Conclusion

- Cloud machines can be misused either because of:
 - The negligence in adopting the security practices by their users
 - Or because they explicitly permit malicious traffic generation
- In all our 13 datasets clouds are much more aggressive than non-clouds.
- Clouds generate 20 100 times more scans per /24 prefix
- Clouds are twice more likely to appear on a blocklist
- Both clouds and non-clouds misbehave in heavy-tailed manner.
- Top 25 clouds account for 90% of the unwanted scans from clouds
- Top 10 clouds contribute more than 20% of cloud addresses that appear on blocklists.
- Thus, if efforts are focused on securing these clouds, Internet attacks can be greatly reduced.

Contact us:

rajattan@usc.edu sunshine@isi.edu charnset@usc.edu



We are grateful to CAIDA, Merit Network (Dr. Michalis Kallitsis), RONX and IPinfo.io

for allowing us to use their data in our research.

https://steel.isi.edu/Projects/Cloud_Misbehavior/