Which factors affect access network performance?

Renata Teixeira

Laboratoire LIP6 -- CNRS and UPMC Paris Universitas

Nick Feamster Georgia Tech

with

Srikanth Sundaresan (Georgia Tech) Lucas Di Cioccio (Technicolor/UPMC Paris Universitas)







Motivation

- DSL and cable are wide-spread
 - But, we know little about these networks
- End-users
 - Which ISP should I pick? Which SLA?
 - Does my performance matches my SLA?
- Designers of networked applications/services
 - How to avoid paths with simultaneous degradation?
- Data to answer these questions is hard to get

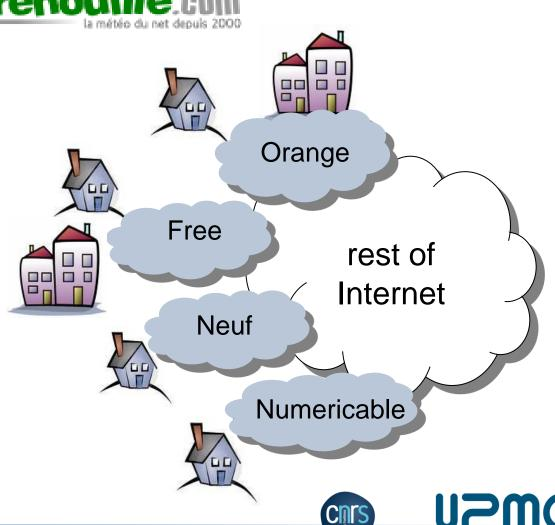




French residential access and



- Clients run at home computers
 - Pings
 - FTP download/upload
 - Metadata: ISP, SLA, and city
- Server reports
 "weather conditions"
 of each ISP



The grenouille data represents a unique opportunity

- Measurements taken directly from the home
- Measurements contain metadata from users
 - ISP, SLA, city
- Large dataset
 - 4.5 months of data from Jan. to June 2009
 - 7,149 unique users
 - All big cities and ISPs in France





But, there are some catches

- Measurements from clients are not continuous
 - Only measure when users are online
- Measurements are coarse
 - Measurements every 30 minutes
 - Average of 10 pings
- Limited set of measurements
 - Can only use FTP/ping
- Clients measure one or two hosts only
 - Single destination host for all pings and FTP uploads
 - Each ISP has a destination host for FTP download





A new grenouille

New client

- Modular, easy to plug in new measurements
- More control over destination list

Collaborative grenouille

- Clients can't communicate directly
- Server coordinates measurements from clients



http://cmon.grenouille.com





Studied questions

Does performance match the SLA?

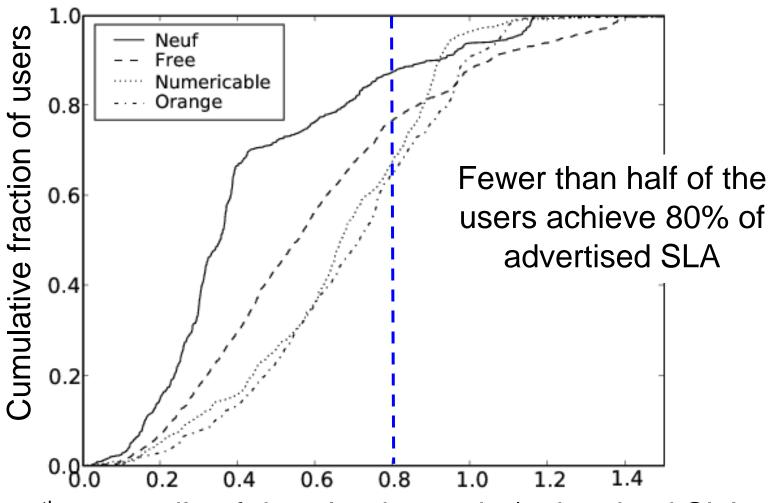
• Which factors affect user performance?

How does performance correlate across time?





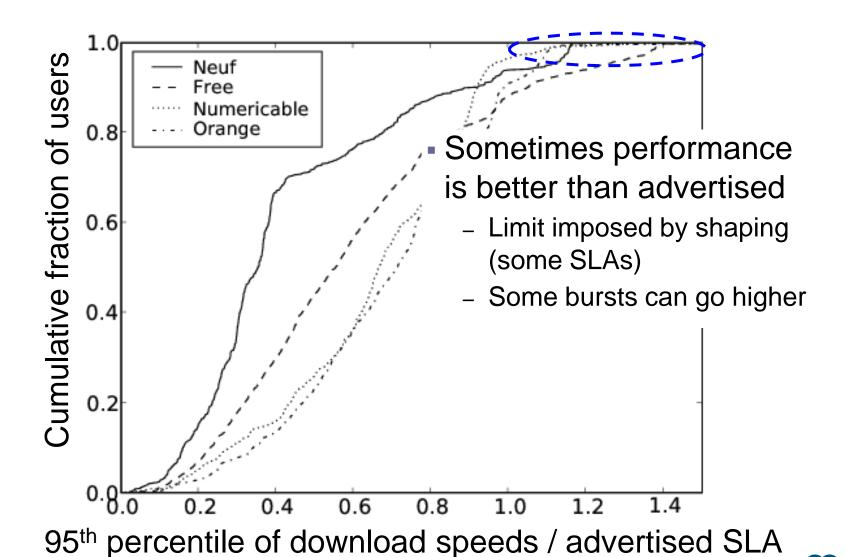
Does performance match SLA?



95th percentile of download speeds / advertised SLA



Does performance match SLA?



Other observations

- Uploads are more consistent than downloads
 - Performance is closer to advertised SLA
 - Advertised upload capacities are lower
 - Between 128 kbps and 2 Mbps
- Ability to match SLA depends on the SLA
 - Lower rates are easier to match



